

Center for Studies on Inequality and Development

Texto para Discussão Nº 118 − Outubro 2016

Discussion Paper No. 118 − October 2016

Financialization and Structural Change: the Brazilian case in the 2000s

Carmem Feijo (UFF) Marcos Tostes Lamônica (UFF) Sergiany Silva Lima (UFRPE)

Financialization and Structural Change: the Brazilian case in the 2000s

Carmem Feijo*
Marcos Tostes Lamônica*
Sergiany Silva Lima***

Abstract

From a Minsky-Kregel approach, this paper discusses the relationship between financial integration and structural change. The motivation for this investigation is because the opening of the Brazilian economy in the 1990s did not generate a structural change in the direction of increasing the weight of higher-technological sectors in the manufacturing industry. In theoretical terms we assume that financial liberalization in developing countries induces the loss of importance of the industrial sector in the productive structure, leading to an early deindustrialization process. In addition, it increases the external fragility and reduces the scope for developing countries to implement long-term economic policies to increase their potential output. In our econometric exercise applied to the Brazilian economy in the 2000s it has been observed that financial integration and dependence on foreign savings, captured by an international liquidity proxy and dummy variables to incorporate the external financial instability in the period studied, reduced the share of Brazilian industry in GDP.

Key words: financial liberalization, policy space, Brazilian economy.

JEL Classification: O 11; O 14

Resumo

A partir de uma abordagem Minsky-Kregel, este *paper* discute a relação entre integração financeira e mudança estrutural. Ou seja, a abertura da economia brasileira nos anos 1990 não gerou a mudança estrutural capaz de elevar o peso dos setores de maior conteúdo tecnológico na indústria de transformação. Assume-se que a liberalização financeira nos países em desenvolvimento induz a perda de importância do setor industrial na estrutura produtiva, levando a economia a um processo precoce de desindustrialização, como ocorreu no Brasil. Além disso, ela aumenta a fragilidade externa e reduz o espaço de manobra para os países em desenvolvimento implementarem políticas de longo prazo que aumetem seu produto potencial. Em nosso exercício econométrico aplicado à economia brasileira nos anos 2000 foi observado que a integração financeira e a dependência da poupança externa, capturados por um índice de liquidez internacional e variáveis dummy para incorporar a instabilidade financeira externa no período analisado, reduziu a participação da indústria brasileira no PIB.

Palavras-chave: liberalização financeira, espaço de política, economia brasileira

* Professor at Fluminense Federal University (UFF), CNPq researcher; email: cbfeijo@gmail.com

^{**} Associate Professor at Fluminense Federal University (UFF); email: marcostostes@hotmail.com

^{***} Assistant Professor at Rural Federal University of Pernambuco (UFRPE); email: sergiany@yahoo.com.br

Financial Liberalization and Structural Change: the Brazilian case

1. Introduction

The opening of emerging economies, one of the main pillars of the neoliberal agenda, assumes that economic liberalization, including of the financial markets, would be positive to growth as it would allow the absorption of foreign savings, on one hand, and the increase of competition with foreign competitors, on the other. Moreover, according to the neoliberal agenda, capital opening should allow developing countries accumulate technological capabilities and reduce dependence on foreign currency to grow. In our view, the catching up process that would enhance growth potential of developing economies actually demands an economic policy agenda different of the one proposed by the neoliberal agenda. The main reason is because policy space is much narrowed in economies that are dependent on foreign savings and are financially integrated, and so economic opening might impair the catching up process and induce developing economies to become specialized in low income elasticity goods and so damned to low long-term growth rates. As far as the Brazilian economy is concerned, the benefits in terms of increased growth have not been observed since the 1990s, after Brazil has joined the Brady Plan to solve its external debt problem, and embraced most of the Washington Consensus recommendations. ¹

Indeed, after two and a half decades of economic opening, the Brazilian economy has not yet recovered its growth dynamism, and a structural change is taking place leading to an accelerated process of loss of weight of the manufacturing sector. From 1996 to 2015, GDP growth rate was 2.7 per cent a year, and the industrial sector expanded 1.7 per cent in average in the same period. Manufacturing industry, the most dynamic sector, stagnated, expanding only 0.9 per cent in average. In terms of composition of aggregate output, the industrial sector has been reducing its share in total value added since 1996, when it contributed with 26 per cent, reaching to 23 per cent in 2015. The share of the manufacturing sector, on its turn, decreased from 16 per cent in 1996 to 12 per cent in 2015.² It should be remarked that the de-industrialisation process has been occuring, in spite of the launching of policy incentives to stimulate the sector, which include: the Sustaining Plan of Investment (PSI- Plano de Sustentação do Investimento) that aimed at increasing the disbursement of the Brazilian Development Bank (BNDES) to encourage productive investment; the *Plano Brasil Maior* (Greater Brazil Plan) launched in April 2013 based on several strategic actions (basically tax exemptions or reductions and incentives to innovation) in different sectors, such as capital goods, automobiles, information technology and communication, oil and gas, chemical and others, as well as incentives to invest in infrastructure, among other incentives.³ The slow response of the industrial sector to the economic policy

_

¹ For developing countries, the deepening of the financialization process is closely linked to the capital account liberalization that was part of the neoliberal structural reforms that took place since the end of the 1980s. According to Painceira (2009) the Brady Plan, in early 1990s, can be considered the beginning of the financial liberalization process in Latin America economies, and of the Brazilian economy in particular. Sicsú (2006) gives a description of the changes in the rules of the domestic exchange market in Brazil in the 2000s in order advance the financial integration of the country.

² For a recent discussion about the effects of globalization on de-industrialization considering a large sample of emerging countries, see Rodrik (2016).

³ For a summary of the main policy measures to incentive the industrial sector, see Nassif and Feijo (2013), Table 3.

stimuli brought almost full consensus in academia that the de-industrialization process might have gone too far.⁴

Our concern in this paper is to discuss how financial liberalization is contributing to the loss of importance of the industrial sector in total output. Our assumption is that financial integration of the Brazilian economy has narrowed its policy space and increased its external financial fragility. In such a macroeconomic context, strucutural change moved towards specialization of the industrial sector in natural resources production, leading to an early de-industrialization process.

The paper is divided in six sections, besides this brief introduction. In section two we discuss how developing economies engage in a Ponzi scheme when open their economies and jeopardize their opportunity to promote structural change to increase long-term growth rates. In section three we present microeconomic arguments to explain how the narrowing of policy space due to financial integration impairs potential outuput growth. Section four presents the evolution of the Brazilian economy in the 2000s showing how external financial deepening is turning the economy more fragile to external shocks, that is to say, the economy is moving towards a Ponzi financial scheme. Section five presents a simple econometric model to illustrate the relation between structural change and financial integration. A last section presents our final remarks.

2. Why does developing economies should not open their financial account?

The core proposition of financial liberalization advocates free financial markets of any intervention. If developing economies follow this basic proposition, then the excess of capital in the financial markets of developed countries would be attracted to developing countries that offer higher rates of return. A clear assumption is that capital movement would behave in a countercyclical way. Therefore, developing countries should benefit from increased supply of credit to boost investment and thereby accelerate economic growth.

McKinnon (1973) and Shaw (1973) in the early 1970s were the main authors to provide a theoretical background to capital liberalization. They interpreted that the poor performance of investment and growth in developing countries would be due to the extensive use of interest rate controls and other instruments aiming at directing private credit to selected sectors. These restrictions would be responsible to impose a 'financial repression', which would be associated to inefficiency in the intermediation of resources by the financial system. Hence, the 'financial repression' would explain low savings rate, credit rationing and low investment, leading to low growth and eventually to economic stagnation. Capital account liberalization and liberal reforms of the financial system would, then, provide the alternative to increase domestic saving and investment, allowing greater capital flow through loans to domestic banks, foreign direct investment and portfolio. In more general terms, financial liberalization would enable the global allocation of savings and help channel resources to the productive sector, increasing the economic long-term growth of developing countries.

However, after over three decades of capital account liberalization in most economies, the results of financial liberalization experiences are not reassuring either for developed as for developing

 $^{^4}$ See, for instance, Bacha and de Bolle (2013), Azevedo *et al* (2013), among others, regarding the recent debate about de-industrialization in Brazil.

economies. For both economies, as pointed out by Arestis (2006), the advances in the liberalization reforms in the early 1980s on the financial system have increased the frequency and severity of banking crises, with impacts on the real economy, since they imply downturn in economic activity for the local economies involved. On the other hand, as pointed out by Ocampo and Stiglitz (2008), for developing economies, the pro-cyclical nature of short-term capital flows have been the main pattern of capital movement, increasing the macroeconomic volatility of their economies, and undermining their growth prospectus.

The pro-cyclical nature of capital movement is observed either when foreign lenders sharply cut new lending and refuse to roll over old loans when they are needed (when lenders' expectation become risk avert), and also when domestic investors, anticipating currency devaluation of their currencies, precipitate a capital flight. These patterns have been largely registered in the balance of payments crisis in the 1990s in Asia and Latin America. Moreover, according to Ocampo and Stiglitz (op. cit), the instability in capital flows is not only observed in short-term speculative flows, but also in longer term portfolio investments, including foreign investment. Although volatility in this latter case is much less accentuated, nowadays foreign investment is most in bond issues and bond financing which are strongly pro-cyclical.

It is in this sense that developing economies financially integrated are prone to augmented financial fragility. According to Kregel (1999), Minsky's definition of financial fragility can be understood as the result from changes in the liquidity preferences of bankers and businessmen as represented by changes in the margins of safety required on liquidity creation produced by maturity transformation. Applying this definition to developing economies that supplement their domestic savings with foreign savings, that is to say, with positive net international lending, Kregel (2004, p. 580) concludes that "by definition and by design, [developing economies will be] operating a "Ponzi" financial profile since the interest and amortization on the borrowing can only be met by additional foreign capital inflows." This implies that for a country to be successful in engaging in foreign indebtedness to finance its growth in a financially integrated world means that "its success depends on the willingness of foreign lenders to continue to lend".

Kregel (2004, p 580) presents two strategies to be followed by the country:

[...] to ensure continued lending - by building "real" capital or by building "financial" capital. Building "real" capital means using the foreign lending to invest in projects that ensure that the share of net exports in gross domestic product (GDP) rises so that foreign exchange earnings eventually rise to the point at which they cover financing commitments created by the borrowing. [...] On the other hand, building "financial" capital means increasing lenders' confidence in their decision to lend so they continue to increase lending in sufficient amounts to ensure that existing debt service commitments can be met. [...] this approach requires ensuring the lenders of these countries' continued ability to borrow in order to meet foreign currency commitments and the continued success of the Ponzi game.

Following Kregel's view, the building of 'real' capital would imply that the opening of the economy should allow domestic producers time to promote restructuring programs to improve productivity to face increased external competition. Actually, only if the country is well-succeeded in promoting a structural change towards the production of more sophisticated goods and services, the condition to build 'financial' capital to meet the rising current account deficits

would be accomplished. But if this is not the case, the country has to face the scenario where the only alternative that it has left is to influence its international risk premium (Kregel, 2004, p. 582). It is clear then that, in such a context, the room for manouvre to conduct macroeconomic policy is narrowed to promote the so-needed structural change required to improve trade balance to fulfill debt commitments of the service balance. ⁵

Moreover, the macroeconomic context of developing economies is one of enhanced financial fragility given the pro-cyclical profile of the international capital flows. In this overall context, according to Kregel (*op. cit*), where economies have to demonstrate commitment to repay their debts by influencing the confidence of the lender, the only policy instrument under their control is the public debt. Therefore, the fiscal policy is pro-cyclical, and therefore the fiscal space is narrow as the size of deficits and debts are seem by the market as threat to a fiscal crisis. If foreign markets perceive the threat of a fiscal crisis, then, Kregel (*op.cit*) concludes, they will not agree with continue borrowing.

A way to control fiscal debt is to reduce domestic interest rate. However a developing economy financially integrated may not be able to do so, because the interest rate differential is an important instrument to attract foreign capital. Also, if the economy is in the inflation target regime, the interest rate is the only instrument to control inflation. The interest rate differential, on its turn, has a negative effect on the real exchange rate, that tend to be overvalued in the long-term. To keep the interest rate at a high level also deteriorates the public debt profile, condemning the economy to a low growth rate, as the fiscal space of the economy is constrained.⁶

In sum, the consequences of keeping a high level of real interest rate, either to control inflation and/or to attract capital, a non-competitive real exchange rate and high fiscal surplus lead to a low growth performance what makes the economy less attractive to foreign capital. As a result, the creation of 'financial' capital may be eroded.

Therefore, one conclusion to be drawn from the strategy to use foreign savings (through running current account deficits) to boost growth by developing economies that are financially integrated, is that they will inevitably end up in a Ponzi scheme. Finally, it should be added that an attempt to accumulate reserves as an insurance to buy confidence, a strategy that has been followed by most developing economies after the Asian crisis in the end of the 1990s, should consider their financial cost, that will be higher according to the level of the interest rate differential. If, as

_

⁵ For a discussion about the macroeconomics of developing economies, see Bresser-Pereira *et al* (2015). According to the authors, open developing economies tend to exhibit a high real and nominal interest rate, a trend to overvaluation of the real exchange rate and for large countries endowed with cheap labour and abundant natural resources the so-called dutch disease. See also Ocampo (2013), where the author proposes a 'balance of payments dominance' view, to explain why macroeconomic volatility is increased in developing economies with open capital account. According to the author, this is so because in developing economies the capital account plays an important role in causing cyclical shocks, and therefore the financial cycles are stronger for those economies that are considered riskier by financial markets, because of their segmented integration into the global financial market.

⁶ This pervert combination of high real interest rates and low real exchange rate has been observed in the Brazilian economy since economic opening and it has been appointed as one of the main obstacles to increase policy space for the success of long-term economic policies. See, for instance, Bresser-Pereira and Nakano (2002); Bresser-Pereira and Gala (2008); Bresser-Pereira *et al* (2014).

Carvalho (2009) argues, the strategy to accumulate reserves is advisable to 'by time' in case of a currency crisis, it is not a definite solution to the widening of policy space when developing economies open their economies.

3. Why does potential output do not increase with financial liberalization?

We can now exploit microeconomic arguments to show why potential output and aggregate productivity do not increase with financial liberalization, as assumed by conventional literature. When capital account liberalization in developing economies is associated with a macroeconomic policy that keeps a relatively higher interest rate and an overvalued real exchange rate and pro-cyclical fiscal policy, domestic investment rate may not increase resulting in lower potential output. This assumption derives from the negative correlation between the following variables: a) interest rate and the firm's cash flow; b) real exchange rate and the development of technological intensive productive sectors; c) real exchange rate and real wage rate that may increase labour unit cost above productivity, reducing the country's competitiveness and domestic savings.

In the first case, the interest rate will adversely affect investment in physical assets as much as the firm depends on debt to finance capital accumulation. In a scenario of increasing interest rates, the degree of the firm's indebtedness will rise, reducing the space for the financing of new investments. However, assuming as in Kalecki that firms rely mostly on retained profits to finance capital accumulation, one might take up that the interest rate will affect the allocation of internal resources of the firm, inducing them to the accumulation of financial capital when interest rate is increasing. This is a strategy to sustain the generation of internal profits, when investment in physical assets is not increasing. In aggregate terms this might mean that, in a scenario of increasing interest rates, capital accumulation might not increase, not only because the debt service is increasing, but also because firms allocate resources in the financial market. ⁷

Higher interest rate also attracts capital above the needs to balance current account, leading to an appreciation trend of the local currency. This trend will work as a disincentive to investment in the production of more technologically sophisticated goods and an incentive to greater specialization in the production of goods and services in which the economy has comparative advantages. Moreover, in periods of accelerated growth, the overvalued exchange rate will contribute to a faster growth of imports in relation to investment in capital formation, indicating that part of domestic demand is transferred abroad.

Finally, an appreciation trend of the real exchange rate has negative effects on overall competitiveness, as labour unit costs will tend to increase above productivity. The impact on the

⁷ For a discussion about the behaviour of the investment rate in Brazil in the 1990s and 2000s, see Feijo *et al* (2015) and Feijo *at al* (2015a).

⁸ For an estimate of the 'optimal'long-term real exchange rate in Brazil, see Nassif *et al* (2015b); Oreiro and Araújo (2013); Marconi (2012).

According to the structuralist literature, the higher the share of more technologically intensive sectors in the productive structure of the economy, the higher the productivity growth of the whole economyAccording to Ferrari, Freitas and Barbosa Filho (2013, p. 76), productivity increases in the tradable sectors allow to raise the salaries of all sectors of the economy, while in the non-tradables sector, the only way to absorb the increase in wages is by rising prices.

cost structure of firms of higher labour unit costs will induce them to substitute domestic production for imports, moving the economy in the opposite direction in relation to the structural change that would be desired to increase potential output. In this case an early deindustrialization process will be observed, with negative consequences on short-term growth of output and productivity. ¹⁰ Export competitiveness is also jeopardized, implying that the long-term balance of payment constraint to grow will be increased. Even the potential stimulus to aggregate demand growth coming from an increase in the labour share in total income may be reduced due to the appreciation trend of domestic currency, as part of this stimulus will be transferred abroad.

To put in another way, the effects on income distribution of the 'exogeneous' increase in the real wages are amplified by the loss of autonomy in monetary policy that imposes high interest rates to attract foreign flows, keeping the appreciation trend in the real exchange rate. In this context, profits of productive firms are reduced with impact on aggregate savings, assuming that the workers' propensity to save is lower than the entrepreneurs'. As a result, the economy will tend to be more dependent on external savings, and as Kregel (2004) argues, more propense to external shocks. Moreover, the reduction in aggregate savings in the form of retained earnings by domestic firms would result in the reduction of investment in subsequent periods.

In short, financial integration in an asymmetric international financial market ¹¹ can lead to an overvalued real exchange rate, which, through its distributional effects, increases dependence on foreign savings and consequently leaves little space for a decrease in the domestic interest rate. The interest rate differential inhibits investment in capital accumulation, especially industries with higher technological content, and exports, as long argued by Bresser-Pereira (2010). In case of a reversal of the capital flow, the economic conditions turn more adverse, forcing an increase in the interest rates to attract capital, increasing the burden on public and private loans, leading the economy to a semi-stagnation growth pattern and to an increase in financial fragility in the short-term.

4. De-industrialization and increasing financial fragility: The Brazilian economy in the 2000s

The opening of the Brazilian economy did not bring the expected structural change towards a more technologically sophisticated industry. On the contrary, de-industrialization deepened and financial fragility increased. The aim of this section is to present the evolution of the Brazilian economy in the 2000s to show how policy space has been reduced, the degree of financial integration has increased and nowadays perspectives to redeem higher and less volatile growth rates seem to be slim. ¹²

¹¹ For a discussion about Keynes's vision on the hierarchy of the currencies, see Fritz *et al* (2014).

¹⁰ According to the Kaldor-Verdoorn Law.

¹² For a long-term analysis of the Brazilian experience of growth and a review of the hot debate between opposing interpretations, see Bresser-Pereira (2006). For a comparison of the performance among the BRICS, see See Nassif *et al* (2015a) and Ferrari Filho *et al* (2006), and Nassif and Feijo (2013) for an analysis of Brazilian performance since the 1980s.

A closer look at the Brazilian performance in the last two decades shows that the period immediately after the end of the high inflation regime and economic opening, growth rates were disappointing (1.6 per cent in average, during the 1996-1999 period, see Table 1), as the stabilization period was characterized by external shocks: in 1997 the Asian crisis and in 1998 the Russian crisis. In January 1999, after resisting several speculative attacks against the domestic currency (real), the Brazilian authorities changed the exchange rate regime and let the real to be devalued. This change was followed by the introduction of inflation targeting. In the 2000s, growth picked up to an average annual rate of 3.8 per cent until 2008. The performance in the 2000s is explained in a great deal by the commodities boom, which implies that the economy was stimulated by the increase in commodity prices exported. The period of higher dynamism was short lived, though, because of the international financial crisis in 2008. Since 2011, the Brazilian economic growth rate has been following a stop-and-go pattern, and in 2015 it registered the worst result since 1990 (-3.8%). Therefore, financial integration has not delivered a more dynamic growth rate; as a matter of fact the average annual growth rate of GDP per capita was 1.4 per cent from 1990 to 2014, much lower than the average annual growth observed before economic opening (1961-1989 period) of 3.1 per cent a year.

Table 1: Average Growth rates of GDP and Aggregate Demand - Brazil- 1996-2015*

	GDP	Private	Government	Gross	Exports	Imports
		Consumption	Consumption	Capital		
		-		Formation		
1996-1999	1.6	1.5	1.1	0.0	5.2	0.7
2000-2008	3.8	3.5	2.6	4.5	8.3	7.6
2009-2015	1.7	2.8	1.9	1.1	2.0	3.1
1996-2015	2.6	2.9	2.0	2.4	5.4	4.6

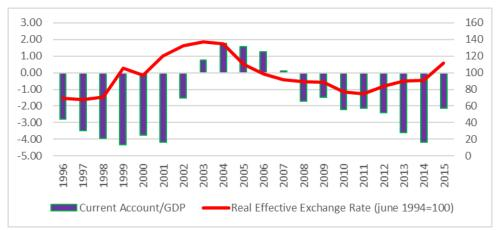
Source: Brazilian Statistical Office, Quarterly National Accounts.* 1996 is the first year for the Quarterly National Accounts in a comparable basis.

The lower growth rates since economic opening were followed by current account deficits in most of the period. Figure 1 shows that current account superavits were registered only between 2003-2007, during the period of fast growth in the world trade. Figure 1 also shows the evolution of the real exchange rate, and it is clear that current account balance responded to the real exchange rate movements. Likewise, it confirms that there has been a persistent trend of real appreciation of domestic currency in the last decades which was only broken by sudden internal or external shocks, such as in 1999 (due to the speculative attack against the Brazilian *real*); 2001 (due to a serious electric energy crisis); 2002 (due to negative expectations of the election of Luiz Ignacio Lula da Silva, then evaluated as a radical leftist by markets); in the aftermath of the September 2008 global financial crisis and in mid-2014 due to the announcement by the Federal Reserve Bank of an increase in the American interest rate, what only happened in December 2015, but precipitated a capital flight then). Recent reversion in the exchange rate movement is largely explained by the deepening of recession in the country, and a deterioration in the evaluation of future prospects of the economy by rating agencies.

_

¹³ For a discussion about the economic policy after the international financial crisis, see Paula *et al* (2015).

Figure 1: Current Account Balance as a share of GDP and Real Effective Exchange Rate Index - 1996-2015



Source: IPEAdata and Brazilian Central Bank (Serie number 11752).

The appreciation trend of the currency is a negative effect of the opening of the financial account without appropriate instruments to capital management – that is to say, with little room for maneuver to avoid both capital flight and capital flood. Thus, capital opening resulted in increasing dependence on foreign saving and in the exposition of the economy to the volatility of foreign capital. This context explains a fear of depreciating, which induces the manipulation of domestic interest rate to attract capital, and as a collateral effect, the currency tends to be overvalued along the time.

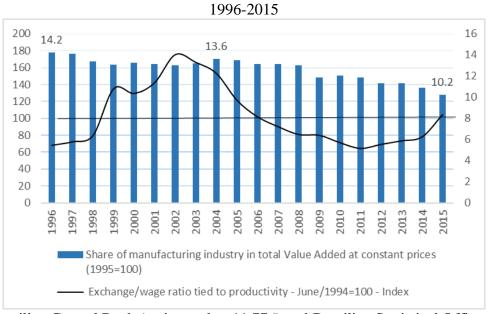
The long appreciation trend of the Brazilian currency has also a negative impact on the productive structure. One of the most important effects is to increase unit labour costs, with two negative consequences to the long-term growth of the economy. On one hand, firms are induced to transfer demand abroad leading to an early de-industrialization process, ¹⁵ mainly in sectors which are more technologically advanced and with less comparative advantages. In a word, firms in general and those in less competitive sectors in particularly are induced to import technology to face increasing labour costs and to catch up with their competitors. On the other hand, an increase in labour costs above productivity in a context of an appreciation trend of the real exchange rate implies loss of competitiveness of the exports.

Figure 2 illustrates how the loss in the weight of the manufacturing industry (the most dynamic sector in the economy) in total value added is correlated with the movement of the appreciation in wages adjusted by productivity.

¹⁴ Bresser-Pereira *et al* (2015) also consider the non-neutralization of the dutch disease as contributing to the appreciation trend of the real exchange rate.

¹⁵ See Bresser-Pereira (2010), Oreiro and Feijo (2010), Feijo and Lamonica (2012), Nassif *et al* (2015) for a discussion about early de-industrialziation in Brazil, among others.

Figure 2: Percentage Share of the Manufacturing Value Added in Total Value Added at constant price and Exchange/wage ratio tied to productivity Index (June/1994=100)



Source: Brazilian Central Bank (serie number 11 776) and Brazilian Statistical Office, Quarterly National Accounts.

As a complement to Figure 2, the statistics shown in Table 2 present the evolution of the composition of the trade balance of goods in the 2000s. The manufacturing products were classified according to the intensity in the use of resources, and Table 2 shows the expressive increase in the trade deficit of more sophisticated itens such as the scale intensive goods and the science, engineering and knowledge based goods. The trade balance of primary sector, on the other hand, represented more than 60 per cent of total exports of goods in average in the 2000-2014 period. It is clear that the Brazilian export basket is becoming increasingly specialized in low value added products, confirming the de-industrialization process in recent years.

Table 2: Brazilian annual average trade balance for group of products: 2000-2014 (in US\$ million)

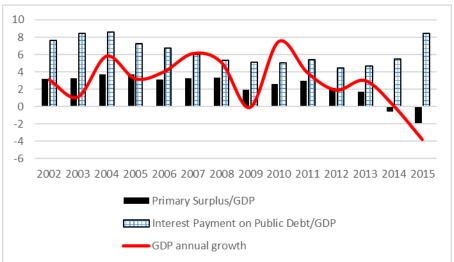
	2000- 2004	2005- 2010	2011- 2014	2000- 2014
Manufacturing Products				
Natural Resource Based	15 116.0	44 026.0	74 165.1	42 426.4
Labor Intensive	3 434.3	2 747.9	-2 762.6	1 507.2
Scale Intensive	630.0	-6 256.0	-45 293.7	-14 370.7
Science, Engineering and Knowledge Based	-8 008.2	-20 541.6	-43 439.6	-22 469.9
Subtotal	11 172.0	19 976.3	-17 330.8	7 093.0
Agricultural Products, Fishery and Forestry				
Products	4 283.2	12 172.2	28 533.8	13 905.6
Non-Classified	-681.5	1485.9	681.6	549.0
Total	14 773.7	33 634.4	11 884.7	21 547.6

Source: Ipeadata, original source FUNCEX Bulletin.

The recurrent current account deficits observed almost all the period since price stabilization (Figure 1), increased dependence on capital inflows. To sustain capital flow, the Brazilian central bank had little choice but to keep a positive interest rate differential to ensure the balance of payments solvency and temporarily relieving the foreign exchange constraint, mainly after the international financial crisis in 2008.

A monetary policy that is biased to attract foreign capital also limits the space for fiscal policy, because to sustain real interest rates at a relatively high level leaves little room for manoeuvre for the government to manage counter-cyclical fiscal policy. This is clear in the Brazilian case as until 2008 primary result had been kept above three per cent of GDP, notwithstanding the fluctuation in the output growth rate along the time (Figure 3). After 2008, primary result diminished as a percentage of GDP, but was still positive even after the first signs of increased capital volatility, increased current account deficits, and the persistence of the appreciation trend of the real exchange rate that would reduce the rate of output growth. After 2014, due to the increased deceleration of GDP, the primary result was negative for the first time since 2002, and interest payment on the public debt as a share of GDP jumped from 4.7 per cent in 2013 to 5.5 per cent in 2014 and to 8.5 per cent in 2015. As a result the public debt ratio deteriorated. The deterioration of the public debt ratio increases risk aversion, which in its turn demands higher primary superavits, reinforcing a pro-cyclical fiscal policy.

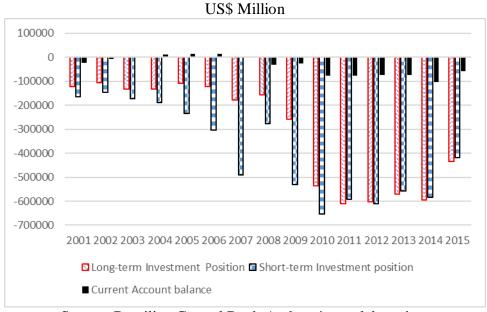
Figure 3: Primary Result and Interest Payment as a share of GDP and GDP annual growth rate - 2001-2015



Source: Brazilian Central Bank and Brazilian Statistical Office, Quarterly National Accounts

If policy space has been narrowed by financial integration, the Brazilian efforts to attract capital have been well succeeded, as the accounts of the international investment position (Figure 4) signals a large amount of capital inflow in the country, in particular after 2005.

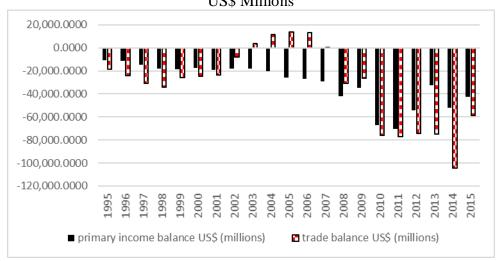
Figure 4: Long and Short-term Investment Position and Current Account Balance 2001-2015



Source: Brazilian Central Bank. Authors 'own elaboration.

However, comparing the evolution of the trade (goods and services) and primary income balances since 1995, it is clear that the possibility of building 'real' capital, in Kregel's terminology, to reduce the propensity to external fragility was only observed during the short period of the trade boom from 2004 to 2007. After 2008 trade and primary income deficits are reaching higher levels, showing that the Brazilian external position is deteriorating, in spite of the positive capital inflow.

Figure 5: Trade and Primary Income Balances: 1995-2015 US\$ Millions



Source: Brazilian Central Bank.

The strategy to accumulate reserves in the Brazilian case (Figure 6) has increased significantly after 2005, due to the trade superavits generated during the commodity boom and to the expressive increase of capital inflows. Even so, from 2012 onwards the amount of accumulated reserves respond for less than 40 per cent of the net short-term investment position (Figure 4), indicating that the degree of financial fragility of the country is increasing. Figure 6 also shows the evolution of the GDP growth rate to illustrate another negative aspect of the financial integration, which is expressed by the necessity to sustain a high volume of liquid assets as foreign reserves, in a recessionary context. In this sense we can say that the policy of accumulation of foreign reserves also reduces policy space of developing economies that are financially integrated.



Figure 6: Foreign Reserves (US\$ million) and GDP growth rate (percentage)

Source: Brazilian Central Bank, and Brazilian Statistical Office, Quarterly National Accounts.

To sum, given Brazilian economic performance in the last two decades, prospects are not favourable to the recovery of the former dynamism, as seen in the post-War. The reason for that is because policy space has been much narrowed due to capital opening that is leading the economy to a Ponzi financial posture. ¹⁶

¹⁶ It is worth quoting Akyuz (2013, p. 3), that warns about the prospects for developing countries in the new economic environment once the world economy restores its growth path: "Even if the crisis in the North is fully resolved, DCs [developing countries] are likely to encounter a much less favourable global economic environment in the coming years than they did before the onset of the Great Recession, including weaker and/or unstable growth in major AEs [Asian economies] and China, higher US interest rates, stronger dollar and weaker commodity prices. Indeed, they may even face less favourable conditions than those prevailing since the onset of the crisis, notably with respect to interest rates, capital flows and commodity prices. Consequently, in order to repeat the spectacular growth they had enjoyed in the run-up to the crisis and catch up with the industrial world, DCs need to improve their own growth fundamentals, rebalance domestic and external sources of growth and reduce dependence on foreign markets and capital."

5. The effects of international liquidity in the productive structure: an econometric exercise for the Brazilian economy for the 1999-2015 period

The aim of this section is to investigate the relation between structural change and international liquidity through a simple econometric model for the 1999-2015 period. According to our theoretical discussion and empirical evidences for the Brazilian case in the previous sections, our interest now is to discuss how the effects of financial integration and the increased dependence on foreign savings have influenced the share of the industrial sector in the productive structure. In this sense, our concern is to model the share of industry in aggregate output considering the impact of international liquidity.

Inspired by Barbosa Filho (2005), we capture the international liquidity impact through the ratio international reserves to external debt. In Barbosa Filho (2005), the author estimates the growth rate of the economy as a function of an inertia term and a proxy to the international liquidity. The assumption in his model is that the higher the level of international reserves in relation to the degree of indebtedness of the country, the better the financial conditions to roll over debt commitments. This is expected to impact positively on growth of real income.

In our case, we are interested in evaluating the evolution of the share of industry in total GDP, that is to say, how the productive structure had evolved in a context of financial integration. In this sense, the expected relation between financial integration and structural change should be negative as, according to our former discussions, financial integration reduces policy space for developing economies to implement long-term economic policies. Our econometric exercise will also add dummy variables to increment the significance of our results. The dummies are justified to incorporate specific episodes of external financial instability during the period of our analysis. ¹⁷Therefore, we run four models and the specification of each model is presented below.

Model 1: explains the share of the industrial sector in total output with an inertia term and the international liquidity variable:

$$g_{(IND/GDP)t} = \beta_0 + \beta_1 g_{(IND/GDP)t-j} + \beta_2 \Delta l_{t-1} + u_t$$

Where (see Appendix for the description of the variables and the statistical sources):

 $g_{(IND/GDP)}$ is the growth rate of the share of industrial output on GDP. β_o is the constant term, $g_{(IND/GDP)t-j}$ is the growth rate of the inertia term where j is the number of lags L(...), Δl_{t-1} captures the international liquidity variation over time.

$$g_{(IND/GDP)t} = \beta_0 + \beta_1 g_{(IND/GDP)t-j} + \beta_2 \Delta l_{t-1} + \beta_3 B \Delta l_{t-1} + u_t$$

Model 2: Model 1 with a multiplicative dummy controlling for the international liquidity boom:

¹⁷ Multiplicative dummies impact the angular coefficient and additive dummies the constant term.

Where $\beta_3 B$ is the parameter of the multiplicative dummy starting in the first quarter of 2006.

Model 3: Model 2 with an additive dummy controlling for the international financial crisis:

$$g_{(IND/GDP)t} = \beta_0 + \beta_1 g_{(IND/GDP)t-j} + \beta_2 \Delta l_{t-1} + \beta_3 B \Delta l_{t-1} + \beta_4 C f_t + u_t$$

Where $\beta_4 C_f$ is the parameter of the additive dummy for the 2008 crisis.

Model 4: Model 3 with an additive dummy to capture the impact for the Brazilian economy of the European international liquidity crisis:

$$g_{(IND/GDP)t} = \beta_0 + \beta_1 g_{(IND/GDP)t-j} + \beta_2 \Delta l_{t-1} + \beta_3 B \Delta l_{t-1} + \beta_4 C f_t + \beta_5 C_t + u_t$$

Where $\beta_5 C$ is the parameter of the additive dummy for the 2012.

Method of Estimation

We estimated the four models using OLS method. The choice of this method is justified because it offers the best linear unbiased estimator, ¹⁸ in case that endogeneity is not observed among the variables, as indicated by our theoretical reference.

The two variables - share of industry to GDP and the proxy for international liquidity - presented unit roots and were corrected by the use of first difference. The Dickey-Fuller Augumented test indicated that the series are I(1). The trace and Max-Eigen statistics of the Johansen test did not reject the hypothesis of no cointegration and so the models were estimated in difference for the unit root correction.

The dummies introduced in the models (2, 3 and 4) were identified by the recursive test One-Step Forecast, as displayed in Figure 7. The test showed three possible breaks in the international liquidity serie. At the end of 2005 and beginning of 2006; at the end of 2008 and in 2012.

In the first case it was observed a sharp increase in the level of international reserves that became superior to the external debt. At the end of 2008 and first quarter of 2009 the international financial crisis hit severely domestic output that decreased very quickly. In 2012, following the world recession, the Brazilian economy decelerated in relation to the year before, initiating a downturn movement in terms of growth.

All these effects were captured by dummy variables in order to control the structural breaks, and so to give stability to the estimated parameters. Therefore, as the dummies were introduced in the models, the estimated equations started to show better statistical adjustments.

_

¹⁸ According to the Gauss-Markov theorem.

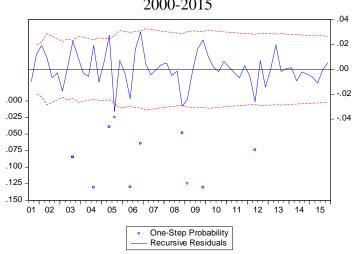


Figure 7: Results for the recursive One-Step Forecast test for the model 1 2000-2015

Analysis of the Results (Table 3)¹⁹

The models show a six quarters lag for the inertia term, and in all of the four specifications the inertia component presented the highest coefficient (significant at 5 per cent). The six quarters lag is an indication of the density of the industrial sector as the structure in time t reflects changes taking place a year and a half before.

The international liquidity variable was not significant in all four models. In model 1, though, with no dummy, this variable presented the expected negative signal. Therefore, this variable was not statistically significant, but it can be considered economically significant.

The following specifications (models 2, 3 and 4) were run with dummy variables added, and in all of them the dummies presented negative signals. As mentioned, we use dummies variables to capture significant episodes in the international financial markets that impacted the international liquidity of the country. So, the dummy for the sharp boom in the level of reserves in 2006 (models 2, 3 and 4), albeit a positive indication for the country in the sense that it was showing a better performance in the foreign trade, had a negative impact on the industrial sector. Indeed, the commodities boom can be appointed as responsible for increasing the degree of specialization of the industrial structure of the country and contributing to the deindustrialization process, as the negative effect on the real exchange rate appreciation was not neutralized by economic policies.

In models 3 and 4 additives dummies were introduced to capture the impact of the international financial crisis (2008 and 2012). As expected, the 2008financial international crisis had a

_

¹⁹All equations were estimated with robust standard deviation Newey-West, given the basic conditions of a normal distribution of the residue (Jarque-Bera Prob and Durbin-Watson stat), absence of autocorrelation (Jarque-Bera Prob) and heteroscedasticity (White Test Prob).

negative impact in the balance of payments of the country, increasing its external vulnerability. In this sense it had a negative impact on the share of the industrial sector in total GDP.

Finally, model 4 adds another additive dummy and the negative signal reinforces the interpretation that the industrial sector had been negatively affected by financial integration.

Table 3: The effect of international liquidity on the share of the industrial sector in total GDP Method of estimation: Least Squares

HAC standard errors & covariance (Bartlett kernel, Newey-West fixed)

Variable	MODELS				
<u>=</u>	1	2	3	4	
g(IND/GDP)t-6	0.2059**	0.1840**	0.1731**	0.1870**	
	(2.6279)	(2.4682)	(2.4043)	(2.5794)	
Δl_{t-1}	-0.0191	0.0676	0.0808	0.0679	
	(-0.3723)	(1.1064)	(1.4553)	(1.2134)	
$B\Delta l_{t-1}$		-0.0863***	-0.0879***	-0.0885***	
		(-5.5984)	(-5.0949)	(-4.7352)	
Cf_t			-0.0280***	-0.0285***	
			(-16.721)	(-16.365)	
C_t				-0.0108***	
				(-3.6265)	
Constant	-0.0017	-0.0016	-0.0007	0.0001	
	(-0.9868)	(-0.9128)	(-0.4689)	(0.0478)	
R-squared	0.0437	0.1012	0.2425	0.2822	
Adjusted R-squared	0.0108	0.0539	0.1884	0.2170	
Durbin-Watson stat	2.0024	1.9850	2.1977	2.2902	
Jarque-Bera Prob	0.6182	0.7324	0.8133	0.8704	
White Test Prob	0.3264	0.5757	0.8717	0.9420	
Breusch-Godfrey Prob	0.7130	0.9821	0.7518	0.5436	
F-statistic	1.3261	2.1392	4.4819	4.3250	
Prob(F-statistic)	0.2734	0.1053	0.0033	0.0022	

Notes: *t* test in brackets; *** significant at 1 percent; ** significant at 5 percent; Model 4 showed the best adjustment.

In sum, the result of model 4 illustrates the incremental adjustment of each dummy to capture the changes in the international liquidity on the share of industry in GDP in the period. In terms of the *R* square coefficient, model 4 explains 28 per cent of the change in the share of the industry in total GDP in the 1999-2015 period. In addition, the *F*-statistic rejected models 1 and 2 at 10 per cent significance level.

Finally, we should observe that to have all the dummies with negative signal is an interesting result as in the period the country did not face any external shock as occurred in the end of the 1990s. This result confirms the assumption that the financial integration of the economy reduced

its policy space (that is to say, short-term economic policy tended to be pro-cyclical) and long-term policies, such as the *Plano de Sustentação do Desenvolvimento* (Sustaining Plan of Investment) and the *Plano Brasil Maior* (Greater Brazil Plan), for instance, were not well succeeded. De-industrialization has deepened and the trade balance has been evolving towards the exports of primary and less sophisticated goods, leaving the foreign sector more vulnerable to shocks in the price of commodities. In this context, to build 'real' capital, in Kregel's terminology, become more difficult and the country is compelled to adopt economic policies to reduce the international liquidity premium, what implies the adoption of pro-cyclical economic policies.

6. Concluding Remarks

In this paper we have argued that developing economies that open their economies and follow a growth strategy supported on external savings tend to narrow their policy space and become more vunerable to external shocks. As pointed out in section two, developing economies financially integrated are prone to a Ponzi financial posture. This is so because capital flows play a decisive role in their growth dynamics, and tend to show a pro-cyclical pattern. The increased dependence on foreign savings implies that the short-term political economy is condemned to keeping high real interest rates and non-competitive real exchange rate. As discussed in section three, this macroeconomic context does not stimulated capital accumulation and structural change that would allow the economy to build 'real 'capital.

The Brazilian economy is an example that the expected benefits of capital opening to promote a continuous reallocation of resources to enhance potential output did not happen. As discussed in section four, the main macroeconomic prices did not favoured the allocation of resources to promote the structural change towards the production of more technologically sophisticated goods. Domestic interest rates tended to be higher than in developed countries and the real exchange rate tended to be volatile and overvalued, increasing labour costs. Fiscal space had been limited as the burden of public debt is pro-cyclical. Moreover, financial fragility is augmented and so the economy is more vulnerable to external shocks.

Our econometric exercise showed that the international liquidity, captured through dummy variables, indicated a negative impact on the share of the industry in GDP. This is an interesting result, as during the period the Brazilian economy did not suffered any serious episode of capital flight (from 1999 to 2015), and even so a de-industrialization process has deepened and the financial integration of the economy turned it more dependent on capital flows.

Refrences

Akyuz, Y. (2013). Waving or Drowning: Developing countries after the financial crisis, South Center Research Paper 48, June 2013, available at:

http://g24.org/wp-content/uploads/2014/03/RP48_Waving-or-drowning_EN.pdf

Arestis, P. (2006). Financial Liberalization and the Relationship between Finance and Growth. In Arestis, P. and Sawyer, M. *A Handbook of Alternative Monetary Economics*. Edgar Elgar, 2006.

Azevedo, A F Z de, Feijo C and Coronel, D A. A desindustrialização Brasileira, Editora Unisinos, 2013.

- Bacha, E and de Bolle, M B. *O Futuro da Indústria no Brasil: desindustrialização em debate*, Civilização Brasileira, Rio de Janeiro, 2013.
- Barbosa Filho, N H (2005). International liquidity and growth fluctuations in Brazil, chapter 13th, in Epstein, G, *Financialization and the World Economy*, Edward Elgar, Cheltenham, UK and Northampotun, MA, USA.
- Brazilian Central Bank (2016), www.bcb.gov.br, access in 2016, March.
- Bresser-Pereira LC (2006). Novo desenvolvimentismo e ortodoxia convencional. In: Eli Diniz (org), *Globalização, Estado e Desenvolvimento*. São Paulo: FGV Editora.
- Bresser-Pereira LC (2010). Globalization and competition. Why some emerging countries succeed while others fall behind. Cambridge: Cambridge University Press.
- Bresser-Pereira, L C and Nakano, Y. (2002). Uma estratégia de desenvolvimento com estabilidade, *Brazilian Journal of Political Economy* (Revista de Economia Política), vol. 22, no. 3, pp. 146-180.
- Bresser-Pereira, L C and Gala, P. (2008). Foreign savings, insufficiency of demand and low growth, *Journal of Post Keynesian Economics*, vol. 30, n. 3, pp. 315-334.
- Bresser-Perera, L. C.; Araújo, E. and Gala, P.(2014). An empirical study of the substitution of foreign for domestic savings in Brazil. *EconomiA* (Brasília), v. 15, p. 54-67-67.
- Bresser-Pereira, L C, Oreiro, J L and Marconi, N (2015). *Developmental Macroeconomics: New Developmentalism as a Growth Strategy*. London: Routledge.
- Carvalho, F.J. C de. (2009). The Accumulation of International Reserves as a Defensive Strategy: reasons and limitations of self insurance. In J. Stiglitz, S Griffith-Jones and J. A. Ocampo (eds), *Financial Markets Reform*, Oxford University Press, NY.
- Feijo, C and Lamonica, M (2012). Importancia del sector industrial para el desarrollo de la economia de la economia brasileña, *Revista de la Cepal*, vol. 107, no. 2, pp. 107-126.
- Feijo, C; Lamonica, M and Bastos, J (2015a). Accumulation pattern of the Brazilian economy in the 1990s and 2000s, *International Review of Applied Economics*, vol. 29, no. 1, pp. 15-31.
- Feijo, C; Lamonica, M and Bastos J. (2015). Why does the investment rate do not increase? Capital Accumulation and Stabilization Policy in the 1990s and 2000s in Brazil, 43rd Encontro Nacional de Economia (ANPEC), Florianópolis, available at: http://www.anpec.org.br/encontro/2015/submissao/files_I/i6-990dc5cd66725dab8fc4c7d15b140a63.pdf
- Ferrari Filho, F and De Paula, L F. (2006). Regime Cambial, Conversibilidade da conta de capital e Performance Econômica: a Experiência Recente de Brasil, Rússia, Índia e China. In: J. Sicsú and F. Ferrari Filho, eds. *Câmbio e Controle de Capitais: Avaliando a Eficiência de Modelos Macroeconômicos*. Rio de Janeiro: Ed. Campus.
- Ferrari, M.A.R. Freitas, F.N.P. Barbosa Filho, N.(2013). A Taxa de Cambio Real e a Restrição Externa: uma proposta da releitura com elasticidades endógenas. *Brazilian Journal of Political Economy*, Revista de Economia Política), vol. 33, no. 1, pp. 60-81.
- Fritz, B; Prates, D and de Paula, L F R. (2014). Keynes at the Periphery: currency hierarchy and challenges for economic policy in emerging economies, paper submitted at the 42nd Encontro Nacional de Economia (ANPEC), available at: http://econpapers.repec.org/paper/anpen2014/
- IBGE (2016). Brazilian Statistical Office, www.ibge.gov.br, access in 2016, March.
- IPEAdata (2016). Instituto de Pesquisa Economica Aplicada, www.ipeadata.gov.br, access in 2016, March.
- Kregel. J. (1999). Was there an alternative to the Brazilian crisis?, *Brazilian Journal of Economic Policy* (Revista de Economia Política), vol. 19, no. 3, pp. 23-38.
- Kregel, J (2004). Can we create a stable international financial environment that ensures net resource transfers to developing countries? *Journal of Post Keynesian Economics*, vol. 26 no. 4, pp. 573-590.
- Marconi, N. (2012). The industrial equilibrium exchange rate in Brazil: an estimation, *Brazilian Journal of Political Economy* (Revista de Economia Política), vol. 32, pp. 656-669.

- McKinnon, R.I. (1973), Money and Capital in Economic Development, Washington, DC: Brookings Institution.
- Nassif, A. and Feijo (2013). Liberal versus neo-developmental convention to growth: why has Brazil shown a poor performance since the 1980s? *Brazilian Journal of Political Economy* (Revista de Economia Política), vol. 33, nº 4, pp. 555-576.
- Nassif, A; Feijo, C and Araujo, E. (2015). Structural Change and Economic Development: is Brazil catching up or falling behind?, *Cambridge Journal of Economics*, vol. 39, pp: 1307-1332.
- (2015b) Overvaluation Trend of the Brazilian Currency in the 2000s: Empirical Estimation. *Brazilian Journal of Political Economy* (Revista de Economia Política), vol. 35, no.1, pp. 3-27.
- Ocampo, J A (2013). Balance of Payments Dominance: its implications for macroeconomic policy, Initiative for Policy Dialogue Working Paper Series, October, available at: http://policydialogue.org/files/publications/Balance_of_payments_dominance_Ocampo.pdf
- Ocampo, J A and Stiglitz, J. E. (2008). *Capital Market Liberalization and Development*, Oxford Scholarship Online, May, available at: http://www.oxfordscholarship.com/view/10.1093/acprof:oso/9780199230587.001.0001/acprof-9780199230587.
- Oreiro, J L and Feijo, C (2010). Desindustrialização: conceituação, causas, efeitos e o caso brasileiro, *Brazilian Journal of Political Economy* (Revista de Economia Política), vol. 30, n. 2, pp.219-232.
- Oreijo, J L; Araújo, E. (2013). Exchange rate misalignment, capital accumulation and income distribution: Theory and evidence from the case of Brazil. *Panoeconomicus*, v. 60, p. 381-396.
- Painceira, J P (2009). Developing countries in the era of financialisation: from deficit accumulation to reserve accumulation, Discussion Paper no. 4, Research on Money and Finance, School of Oriental and African Studies.
- Paula, L. F. R.; Modenesi, A. and Pires, M. C. C. (2015). The tale of the contagion of two crises and policy responses in Brazil: A case of (Keynesian) policy coordination? *Journal of Post Keynesian Economics*, v. 37, p. 408-435.
- Rodrik, D. (2016). Premature Deindustrialization, Journal of Economic Growth, vol. 21, p. 1-33.
- Shaw, E.S. (1973), Financial Deepening in Economic Development, New York: Oxford University Press.
- Sicsú, J (2006). Rumos da Liberalização Financeira Brasileira, *Brazilian Journal of Political Economy* (Revista de Economia Política), vol. 26, no. 3, pp. 364-380.

APPENDIX

Definition of the variables and statistical source

 $g_{(I/PIB)t}$ = share of the industry in GDP, quarterly series, seasonally adjusted. Source IBGE: Quarterly National Accounts.

 Δl_{t-1} = international liquidity, lagged one quarter, seasonally adjusted obtained as:

$$l_t = \frac{r_t}{D_t}$$

r = International reserves- liquidity concept - US\$ (milhões). Source: Brazilian Central Bank

D = Gross external Debt - US\$ (milhões). Source: Brazilian Central Bank.

B = dummy 0 before and 1 after 2006T1.

 $C_f = dummy 0$ before and after the financial crisis and 1 for 2008T4 - 2009T1.

C = dummy 0 before and after for the 2012 crisis (2012.1 to 2012.4).